





Stravifloor Channel* Datasheet

Stravifloor Channel is an isolated steel batten system for the support of lightweight, panelized floating floors applications, using strong, galvanized steel channels over the isolation pads.

Stravifloor Channel improves the structural stability of the floating floor and provides lower differential deflection resulting from live load or concentrated loads. It also allows for larger isolation pad spacing, which reduces material and installation costs, and increases acoustical performance through optimization of pad loading and fewer contact points (transmission paths) to the subfloor.



- Available with natural rubber pads (HR) as standard resilient support
- Available with AASHTO-grade neoprene rubber pads (AR), upon request
- Standard system heights are 1-3/16" (30 mm) and 2" (50 mm) (other thicknesses are available upon request)
- Stravifloor Channel can support a variety of formwork such as plywood, Oriented Strand Board (OSB), metal decking or cement bonded particle board (CBPB)
- The standard range of resilient pads is available to provide load-bearing capacities from 14.5 to 440 PSI per pad
- Stravifloor Channel floor system uses elastomeric isolators with low stiffness/high resilience allowing natural frequencies as low as 6Hz
- Fast and easy installation, making it a very cost efficient solution
- Stravifloor Channel channels are light and have a high bending strength Stravifloor Channel channels reduce the risk of creaking or sagging of the floor, an effect that often occurs with girders made of natural materials such as wood, as they get humid, dry up and expand/shrink
- Durable and extremely low creep rate
- Outstanding performance over building lifespan

*Previously known as CDM-LAT

Isolated channels

Material

Steel floor battens

Standard Length

4' (120 cm) or 8' (240 cm)

CDM-Stravitec Pads

Four standard grades of pads are available: Pad-L (low stiffness), Pad-M (medium stiffness), Pad-H (high stiffness) and Pad-X (extra high stiffness).

Check the physical and mechanical properties section for more information.

Standard thickness: 1-3/16" (30 mm) or 2" (50 mm)

Pads - Color Range

Natural Rubber (HR)

Pad-M_{HR}

Pad-H_{HR}

Pad-X_{HR}

Perimeter Strip

Resilient strips specially designed to minimize the flanking transmissions

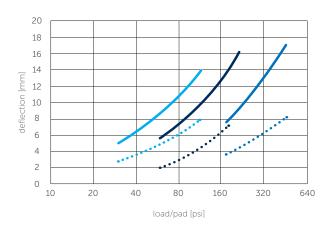
Insulation material

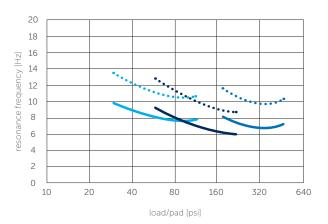
Fiberglass or rock wool insulation

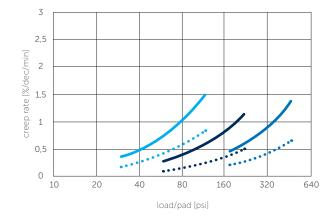
7
0
2
q
ď
7
7
ž
7
ì
◁
2
ë
2
_
\leq
4
(
Д
Ť
á
ŧ
_
\geq
ī
т
0
U
Ord
ž
σ
5
-
_
π
C
1
C
+
7
ā
ā
9
gidin
ic or this
tic cubia
ant ic cultiple
ant ic cultiple
Import is subject
nument is subje
or iment is subje
nument is subje
is donument is subje
or iment is subje
this document is subje
in this document is subje
in this document is subje
ad in this document is subject
ided in this document is subject
ided in this document is subject
and in this document is subject
provided in this document is subje
a norovided in this document is subject
tion provided in this document is subject
ation provided in this document is subje
ation provided in this document is subje
aidus sumation provided in this document is subje
aidus sumation provided in this document is subje
rmation provided in this document is subje
Il information provided in this document is subje
aidus sumation provided in this document is subje
- All information provided in this document is subje-
2 - All information provided in this document is subje-
2 - All information provided in this document is subje-
21-2 - All information provided in this document is subje-
21-2 - All information provided in this document is subje-
2021-2 - All information provided in this document is subje-
n 2021-2 - All information provided in this document is subje
on 2021-2 - All information provided in this document is subje
sion 2021-2 - All information provided in this document is subje
on 2021-2 - All information provided in this document is subje
sion 2021-2 - All information provided in this document is subje
sion 2021-2 - All information provided in this document is subje

Туре	Degree of stiffness	Color	Shore hardness ASTM D2240	Tensile strength ISO 37	Elongation at break ISO 37	Compression set 50%/73°F(23°C)/70h ISO 815
Pad-M _{HR}	Medium	Blue	40 A	> 290 PSI	> 300%	< 15%
Pad-H _{HR}	High	Brown	55 A	> 754 PSI	> 400%	< 15%
Pad-X _{HR}	Extra High	Green	73 A	> 870 PSI	> 200%	< 15%

Note: working temperature between 14°F (-10°C) and 212°F (100°C) (momentary higher temperatures are acceptable).





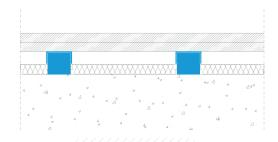




Test Report ÉMI Nonprofit Kft A-2575/2009(1) - Test Setup

Isolated channel with Pad-L $1-\frac{3}{16}$ " (30 mm) + OSB boards

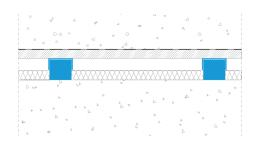
- 1. Load distribution layers (= 2 layers OSB (0.7") screwed to isolated channel)
- 2. Isolated channel with Pad-L_{HR} 1-3/16" (30 mm)
- 3. 6" (150 mm) structural concrete slab
- 4. Insulation material
- 5. Air void



Bare Slab IIC	IIC
30	59

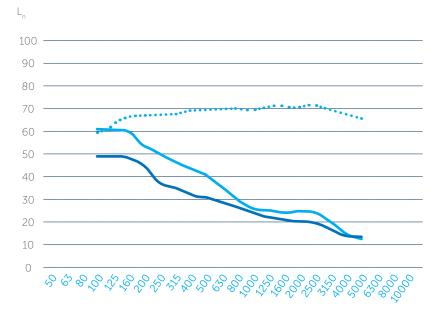
Isolated channel with Pad-M $1-\frac{5}{8}$ " (40 mm) + $2-\frac{3}{8}$ " (60 mm) LWC

- 1. Floating floor (= 1 x OSB (0.7" /18 mm) formwork + 2-3/8" (60 mm) reinforced screed)
- 2. Isolated channel with Pad-M_{HR} 1-5/8" (40 mm)
- 3. 6" (150 mm) structural concrete slab
- 4. Insulation material
- 5. Air void



Bare Slab IIC	IIC
30	71

Acoustical Isolation



Frequency [Hz]

L₀ (reference slab)

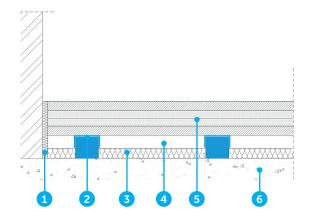
🔵 🐧 (Stravifloor Channel with Pad-L 1-¾6" (30 mm) + OSB boards)

L, (Stravifloor Channel with Pad-M 1-%" (40 mm) + 2-%" (60 mm) LWC)

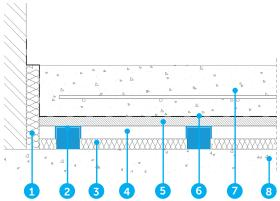
(1)Test report available upon request



Panelized Raft System



Concrete System



- 1. Perimeter Strip
- 2. Isolated channel
- 3. Insulation material
- 4. Air void
- 5. Panelized raft
- 6. Structural slab

- 1. Perimeter Strip
- 2. Isolated channel
- 3. Insulation material
- 4. Air void
- 5. Lost formwork
- 6. Polyethylene film
- 7. Floating concrete slab
- 8. Structural slab

Note: an installation manual is available upon request.

DISCLAIMER

This information is accurate to the best of our knowledge at the time of issue. Information, data and recommendations provided are based on industry accepted testing and prior product usage. It is intended as descriptive of the general capabilities and performance of our products and does not endorse applicability for any particular project. We reserve the right to change products, performance, and data without notice. This document replaces all information supplied prior to the publication hereof.